



PRODUCT DESCRIPTION

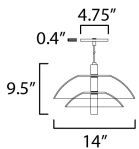
Double stacked hand-blown glass domes plateau to a flattened plane resting marvelously on a cylindrical tube striped with dedicated LED light reveals. Glass options of Mirror Smoked or an opulent Emerald Green pair with a second clear glass shade. They appear to float as they suspend on the cylinders finished in fine French Gold or Polished Black Nickel. At the end of the cylinder an additional downlight provides functional lighting below.

MEASUREMENTS



DIMENSION : 14" L x 14" W x 9.5" H
 MAX OAH : 129.5" OAH
 CANOPY : 4.75" W x 0.4" H x 4.75" L
 HANGING WEIGHT : 10.12 lb

LAMPING

INPUT VOLTAGE : 120-277V
 LUMENS : 400 Rated (300 Del.)
 BULB : 5W LED PCB Integrated , 10W Total
 BULB INCLUDED : (Integrated)
 DIMMABLE : Triac, ELV, 0-10V
 CRI : 90+ CRI
 COLOR_TEMP : 3000K



FINISHES OPTION

-  Black Chrome (BC)
-  French Gold (FG)

GLASS

Clear CL

MATERIAL

Steel + Aluminium

RATINGS

cETLus
 Dry Location



ADDITIONAL

RATED LIFE 50000 Hours
 OPERATING TEMPERATURE:
 -20°C (-4°F), 40°C (104°F)

Always consult a qualified electrician before installing any lighting product.



Modifications or Customizations: Please email contract@studiomlighting.com
Sample Request: Please email order@studiomlighting.com with subject line "Sample Order_ [Project Name] / [Specifier/Designer]"
 All samples are subject to Studio M approval and must show proof of project and/or explanation.

Job Name:	Job Type:
Quantity:	Comments: