



**PRODUCT DESCRIPTION**

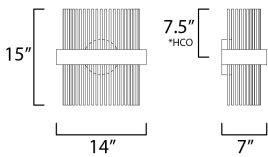
Wide bands of Matte Black metal supports an evenly spaced row of thin tubing finished in your choice of Satin Brass, Satin Nickel or a combination of the two. The stylish design is connected by WiZ that enables the lighting's White Ambiance between 2700-5000 Kelvin. Marvel at the ring's soft indirect lighting dispersion cast light both up and down and shine along the tubes aglow. Set daylight white options for concentration tasks and energize your body. Similarly take notice of the effect when setting a warmer tone at the end of the day or to add some ambiance.

**MEASUREMENTS**

DIMENSION : 14" L x 7" W x 15" H x 7" Ext  
 MAX OAH : 5.5" W x 5.5" H  
 HANGING WEIGHT : 6.06 lb



**LAMPING**

INPUT VOLTAGE : 120-277V  
 LUMENS : 1,400 Rated (490 Del.)  
 BULB : 17W LED PCB Integrated , 17W Total  
 BULB INCLUDED : (Integrated)  
 DIMMABLE : Dimmable W/ WiZ compatible device or app  
 CRI : 80 CRI  
 COLOR\_TEMP : 2700 - 5000K  
 LIGHTING\_DIRECTION : Down



\*height from center of outlet to the top of the fixture

**FINISHES OPTION**

-  Black / Satin Brass (BKSBR)
-  Black / Satin Nickel (BKSNI)
-  Black / Satin Nickel / Satin Brass (BKSNSBR)

**MATERIAL**

Steel

**RATINGS**

cETLus  
 Damp Location



**ADDITIONAL**

INSTALL UP/DOWN: Down  
 RATED LIFE 25000 Hours  
 OPERATING TEMPERATURE:  
 -20°C (-4°F), 40°C (104°F)

Always consult a qualified electrician before installing any lighting product.



**Modifications or Customizations:** Please email [contract@studiomlighting.com](mailto:contract@studiomlighting.com)  
**Sample Request:** Please email [order@studiomlighting.com](mailto:order@studiomlighting.com) with subject line "Sample Order\_ [Project Name] / [Specifier/Designer]"  
 All samples are subject to Studio M approval and must show proof of project and/or explanation.

Job Name:	Job Type:
Quantity:	Comments: